A Study on Reproducibility and Replicability of Table Structure Recognition Methods

Kehinde Ajayi, Muntabhir Hasan Choudhury, Sarah M. Rajtmajer, and Jian Wu

Computer Science, Old Dominion University, Norfolk VA 23529, USA IST, Pennsylvania State University, University Park PA, USA {kajay001,mchou001,j1wu}@odu.edu
smr48@pdu.edu

Abstract. Concerns about reproducibility in artificial intelligence (AI) have emerged, as researchers have reported unsuccessful attempts to directly reproduce published findings in the field. Replicability, the ability to affirm a finding using the same procedures on new data, has not been well studied. In this paper, we examine both reproducibility and replicability of a corpus of 16 papers on table structure recognition (TSR), an AI task aimed at identifying cell locations of tables in digital documents. We attempt to reproduce published results using codes and datasets provided by the original authors. We then examine replicability using a dataset similar to the original as well as a new dataset, GenTSR, consisting of 386 annotated tables extracted from scientific papers. Out of 16 papers studied, we reproduce results consistent with the original in only four. Two of the four papers are identified as replicable using the similar dataset under certain IoU values. No paper is identified as replicable using the new dataset. We offer observations on the causes of irreproducibility and irreplicability. All code and data are available on Codeocean.

Keywords: reproducibility, replicability, generalizability, table structure recognition, artificial intelligence, science of science

1 Introduction

Concerns about reproducibility, replicability, and generalizability (RR&G) of findings in the social and behavioral sciences are now well-established [5,1,2]. More recently, RR&G concerns have been raised in the field of artificial intelligence (AI), e.g., [22,30]. There has been inconsistent use of these terms across the literature. Here, we adopt definitions from Goodman et al. [10]. By reproducibility, we refer to computational repeatability – obtaining consistent computational results using the same data, methods, code, and conditions of analysis. While, replicability is obtaining consistent results on a different but similar dataset using the same methods [34,21,25,10]. Generalizability refers to obtaining consistent results in settings outside of the experimental framework

[10]. Each concept sets an incrementally higher standard than the previous one with reproducibility being the most basic requirement of fundamental science.

Existing studies of AI reproducibility have focused on empirical and computational AI, in which datasets, codes, and environments are essential conditions for reproduction. Some papers have examined the availability of certain information assumed critical to reproducibility. For example, Gunderson et al.[11] studied reproducibility of AI research by investigating whether research papers include adequate metadata, i.e., detailed documentation of methodology. Others have investigated the availability of open-access datasets and software [32] and the executability of source codes [24]. Directly reproducing results provides the most convincing evidence of reproducibility but usually requires more time, effort, and domain knowledge. Raff [30] conducted direct reproduction of AI papers. However, little effort has been put into the replicability of AI papers.

In this work, we investigate the reproducibility and replicability of methods for table structure recognition, an AI task aimed at parsing tables in digital documents and automatically identifying rows, columns, and cell positions in a detected table image within a document [26]. This task is different from a related task called table detection, automatically locating tables in document images [8]. Earlier methods attempted to solve these two tasks separately [33]. Recently, several end-to-end solutions based on neural networks have been proposed [26, 6, 16]. The input of the TSR task is a table image and the output is usually an XML or JSON file containing coordinates of detected cells (row and column numbers and pixels of cell bounding boxes). The content of cells is not identified. Figure 1 illustrates the TSR problem. To the best of our knowledge, our work takes the first step to assess the replicability (based on the definition given above) of published research in the domain of document analysis and pattern recognition.

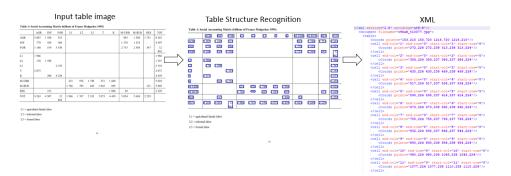


Figure 1. An illustration of the TSR problem.

The goal of our work is twofold. First, we test *reproducibility* of published findings by examining whether results reported by the original authors can be reproduced. Second, we test the *replicability* of executable codes on two datasets:

a dataset similar to the one used in the original paper and a new dataset built by manually annotating tables in six scientific domains. Our main contributions are summarized as follows:

- We perform a study on AI reproducibility and replicability based on state-ofthe-art TSR methods and identify reproducible and replicable papers under certain conditions.
- We build a new, manually-annotated dataset, GenTSR, representing digital tables in papers from six scientific domains and demonstrate that the dataset is more challenging than widely adopted benchmarks such as ICDAR 2013 and ICDAR 2019, on the TSR task.
- We observe possible causes of non-reproducibility and non-replicability of AI papers based on our experiments.

2 Related Work

Concerns about reproducibility in computer science have been studied in the context of computer systems, e.g., [3], software engineering, e.g., [18], and recently on artificial intelligence (AI). e.g., [11, 30]. Recent efforts have characterized the reproducibility of AI papers using automatic verification or meta-level information. Pimentel et al. [23] conducted an extensive study on over 1 million Jupyter notebooks from GitHub and found that only 24.11% executed without errors and only 4.03% produced the same results. Kamphius et al. conducted a large-scale study of reproducibility on BM25 scoring function variants [14]. Seibold et al. [35] investigated the reproducibility of analyses of longitudinal data associated with 11 articles published in PLOS ONE after contacting original authors. Prenkaj [27] compared several deep methods for trajectory forecasting on different datasets to provide insight into the actual novelty, reliability, and applicability of available methods. Salsabil et al. [32] proposed a hybrid classifier to automatically extract open-access datasets and software from scientific papers. Gunderson et al. [11] investigated 400 AI papers, and found that none contain documentation of published experiments, methods, and data altogether.

Although the work referenced above have highlighted the importance of including codes and data alongside published findings, studies were limited to meta-level indicators. There are a handful of studies that directly compare reproduced results of AI algorithms with published results. For example, Olorisade et al. [22] attempted to directly reproduce 6 AI papers using the codes and datasets from the original papers, reporting inconsistent results with published findings. Raff [30] directly compared the reported results of 255 AI papers without using the code from the original papers, and found out that 162 papers were at least 75% consistent with reported results while 93 were not.

Lack of transparency and reproducibility is particularly critical given the standard for AI papers to evaluate performance of proposed methods against baselines. Such problems have been found in AI research on machine learning analyses on clinical research [37] and deep metric learning [20]. Replication studies that provide side-by-side comparisons between AI papers addressing the same

4 Ajayi et al.

topic are rarely conducted. Our work fills this gap by directly comparing the implementations of TSR methods with reported results, and testing the replicability of these methods on new datasets. We chose TSR because recently, many learning-based methods on this task have been proposed and reportedly achieved high performance but not all of them were evaluated on the same datasets. Standard benchmarks are available in open competitions, i.e., ICDAR 2013 [9] and ICDAR 2019 (Task B2) [7]. Although the datasets were created 6 years apart, both resemble generic tables in a variety of documents, including government documents, scientific journals, forms, and financial statements. Scientific tables, on the other hand, usually contain precise measurements of experimental or analytical results. Compared with other types of tables, scientific tables are more heterogenous, with complex and freestyle structures. Therefore, for our replication study, we built a separate evaluation benchmark using tables extracted from six scientific domains to challenge existing runnable TSR algorithms. Our work is different from a typical survey paper in that our focus is not on outlining the proposed algorithms but on testing the reproducibility and replicability of state-of-the-art TSR algorithms.

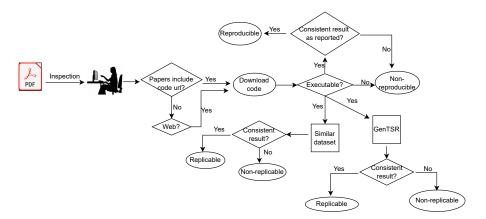


Figure 2. Workflow of our study.

3 Methods

Prior work by Tatman et al. proposed a taxonomy of reproducibility for AI, namely, "low", "medium", and "high" based on the availability of code, data, and adequate documentation of the experimental environment. This taxonomy is not directly applicable to our work because we not only verify the availability of code and data but also execute the code and compare with reported results. Figure 2 illustrates the workflow of our study. The process is summarized below.

- 1. Sample Selection. TSR papers were selected by searching "table structure recognition" as keywords on Google Scholar. Results were filtered to include papers published after 2017, in which the proposed methods accepted documents or table images as input. We downloaded 25 TSR papers from the conference websites, and we selected 16 candidate papers which use deep-learning based methods as our final sample.
- 2. Meta-level Study. We conducted meta-level study by inspecting each paper and determining whether the authors included URLs linking to source codes and datasets. If no URLs were found, we attempted to find open access codes and datasets by searching author names and framework names on Google. We bookmarked code and data repositories.
- 3. **Local Deployment.** We downloaded the data and source codes and deployed them in local computers by following the instructions in the original paper or on the code repositories.
- 4. **Reproducibility Tests.** We attempted to execute the codes using default settings and labeled each paper into one of three categories.
 - (a) Reproducible: The source code was executed without errors and the results were consistent with the reported results within a deviation of an absolute F1-score of 10% below or above the reported results.
 - (b) Partially-reproducible: The source code was executed without errors and the results were better than the reported results by more than an absolute F1-score of 10% deviation from the paper.
 - (c) Non-reproducible: Otherwise.
- 5. Replicability Tests on a Similar Dataset. We tested executable TSR methods on a different but similar benchmark dataset. If results are consistent with the reported results within a deviation of an absolute F1-score of 10% under certain conditions, the paper was labeled as "conditionally replicable" with respect to this dataset.
- 6. Replicability Tests on a New Dataset. We tested executable TSR methods on a new dataset. If results are consistent within a deviation of 10% absolute F1-score, the paper was labeled as "conditionally replicable" with respect to the new dataset.

We create a separate virtual environment for each TSR method to avoid incompatibility issues. Then, we execute the code of each TSR algorithm to reproduce or replicate the reported F1 scores. Because we focus on reproducing results presented in original papers, we used the pre-trained models released by the authors. One important parameter that may affect the TSR result is Intersection over Union (IoU), which quantifies the percentage overlap between object regions provided by the ground truth and predicted by the model. In practice, IoU is measured by dividing the number of common pixels between the ground-truth bounding boxes and predicted bounding boxes by the total number of pixels across both bounding boxes. The IoU threshold defines the criterion of whether the predicted bounding boxes match the ground truth bounding boxes. The matching between two bounding boxes is counted if the predicted IoU is larger than the threshold.

For our reproducibility tests, we evaluate an executable model on the same datasets used in the original paper, either ICDAR 2013 or ICDAR 2019. If a paper used both ICDAR-2013 and ICDAR 2019 datasets, then we chose ICDAR-2019 because it contains more challenging tables. If a paper used neither dataset, then we used the dataset used in the original paper. For the replicability tests on a similar dataset, we evaluated each executable model on the alternate dataset of the two benchmarks, e.g., if ICDAR 2013 was used in the original paper, we use ICDAR 2019. For the second replicability test, we evaluated the model on a new dataset called GenTSR (introduced below). We compute F-scores at five IoU thresholds 0.5, 0.6, 0.7, 0.8, and 0.9.

For reproducibility tests, we define the discrepancy Δ as the absolute difference between the F1-score obtained by our reproduction $F1(R_0)$ and the F1-score reported in the original paper F1(O), i.e., $\Delta_0 = F1(R_0) - F1(O)$. For replicability tests, discrepancy Δ is defined as F1-score of our replication $F1(R_x)$ and F1-score of our reproduction F1(O), i.e., $\Delta_x = F1(R_x) - F1(R_0)$. We do not compare replicability against the original F1-score to ensure that compared results are obtained in exactly the same setting.

4 Data

We use two standard benchmarks and GenTSR, our manually-annotated dataset.

ICDAR 2013. This dataset, released for the table competition by ICDAR 2013, was used in 8 papers out of 16 papers (Table 1). ICDAR 2013 consists of 238 document pages in PDF format crawled from European and US government websites, out of which 128 documents include tables. We did not use the original ICDAR 2013 data as our ground truth because it consists of born-digital PDFs and all the TSR models we surveyed accept either documents or table images as input. Therefore, we cropped the tables from the PDFs based on the labeled coordinates and automatically adjust its annotations accordingly.

ICDAR 2019. This dataset, released for the Competition on Table Detection and Recognition (cTDaR) organized by ICDAR 2019, was used in 6 out of 16 papers we surveyed. The cTDaR competition includes two datasets including the modern and historical tables, respectively. The modern dataset contains 100 samples from scientific papers, forms, and financial documents, and the historical dataset includes images from hand-written accounting ledgers, and train schedules. Our experiments adopt the modern table dataset used in Track B2 (TB2).

GenTSR. This dataset consists of 386 table images obtained from research papers in six scientific domains, including three STEM (Chemistry, Biology, and Materials Science) and three non-STEM domains (Economics, Developmental Studies, and Business). The format of GenTSR is consistent with ICDAR 2019. The numbers of tables in each domain are 30 (Chemistry), 43 (Economics),

Table 1: A summary of TSR papers used in our study, their properties, and direct reproducibility labels ("Rep" column). The columns labeled "Data" and "Code" indicate whether datasets and codes are publicly available. A dash ("-") means the resource is not available.

Reference	Year	Model Name	Venue	Training data	Original Eval. data	Data	Code	Rep
Schreiber et al. [33]	2017	DeepDeSRT	ICDAR	Marmot	Marmot	-	-	NR
Siddiqui et al. [36]	2019	DeeptabSTR	ICDAR	TabStructDB	ICDAR 2013	-	-	NR
Xue et al.[39] ¹	2019	Res2TIM	ICDAR	CMDD + ICDAR 2013	ICDAR 2013	/	✓	R
Qasim.[28] 2	2019	TIES-2.0	ICDAR	Synthetic data	Synthetic data	✓	✓	NR
Tensmeyer et al.[38]	2019	SPLERGE	ICDAR	Web-screaped PDFs + ICDAR 2013	ICDAR 2013	-	✓	NR
Prasad et al.[26] ⁵	2019	Cascade TabNet	CVPR		ICDAR 2019 Track-B2	/	✓	PR
Hashmi et al.[12]	2019	No name	CVPR	TabStructDB	ICDAR 2013	-	-	NR
Khan et al.[15] ³	2020	No name	ICDAR	UNLV	ICDAR 2013	-	√	NR
Raja et al.[31] ⁶	2020	TabStruct Net	ECCV	SciTSR	UNLV	/	~	NR
Fischer et al.[6] ⁷	2021	Multi-Type -TD-TSR	KI	ICDAR 2019	ICDAR 2019 Track-B2	/	✓	R
Xue et al. $[40]^8$	2021	TGRNet	ICCV	TableGraph	ICDAR 2019	✓	✓	R
Qiao et al.[29] ¹⁰	2021	LGPMA	ICDAR	PubTabNet + SciTSR + ICDAR 2013	PubTabNet	/	/	NR
Lee et al.[16] ¹¹	2021	Graph-based -TSR	MTA	ICDAR 2019	ICDAR 2019	/	~	R
Zheng et al.[41]	2022	GTE	WACV	PubTabNet	ICDAR 2013 + ICDAR 2019	-	-	NR
Jain et al. $[13]^9$	2022	TSR-DSAW	ESANN	PubTabNet	ICDAR 2013	-	-	NR
Li et al. [17] ¹²	2021	No name	ICDAR	PubTabNet	ICDAR 2019 + unlv	-	✓	NR

Notes: NR: non-reproducible. R: Reproducible. PR: Partially-reproducible. CMDD: Chinese Medical Document Dataset. Rep: Reproducibility

¹ https://github.com/xuewenyuan/ReS2TIM/ ² https://github.com/shahrukhqasim/TIES-2.0

 $^{^3}$ https://github.com/saqib22/Table-Structure_Extraction-Bi-directional-GRU/ 4 https://github.com/pyxploiter/deep-splerge/. 5 https://github.com/DevashishPrasad/CascadeTabNet/

⁶ https://github.com/sachinraja13/TabStructNet

⁷ https://github.com/Psarpei/Multi-Type-TD-TSR/

⁸ https://github.com/xuewenyuan/TGRNet/

⁹ https://github.com/arushijain45/TSR-DSAW/

¹⁰ https://github.com/hikopensource/DAVAR-Lab-OCR/tree/main/demo/table_recognition/lgpma/

¹¹ https://github.com/ejlee95/Graph-based-TSR/

¹² https://github.com/L597383845/row-col-table-recognition/

7 (Developmental Studies), 68 (Biology), and 208 (Materials Science). These tables were manually annotated by two graduate students independently using the VGG Image Annotator (VIA) [4]. VIA is open-source software for annotating images, videos, and audio. We drew rectangular bounding boxes around text content in a table cell and provided properties including "start-row", "start-col", "end-row", and "end-col" as labels. We followed the same schema as ICDAR 2019 dataset. We obtained a Cohan's $\kappa=0.73$, indicating a substantial agreement between the two annotators [19]. The two annotators then discussed until they agreed on the remaining table cells that they initially did not agree with each other.

Data #tables | #cells | #row ranges | #column ranges ICDAR-2013 2 - 13158 14,278 2 - 58ICDAR-2019 100 5.132 2 - 391 - 15GenTSR19,914 2 - 62 1 - 16 386

Table 2: Three datasets used in our study.

5 Experiment Results

We performed all experiments using two computing environments namely, a Linux server with Intel Silver CPU, Nvidia GTX 2080 Ti and Google Colaboratory platform with P100 PCIE GPU of 16 GB GPU memory. It took approximately 12 hours to reproduce the 5 papers that made their codes and data available. Specifically, it took about 6 hours to reproduce TGRNet and Res2TIM, and approximately 2 hours each for CascadeTabNet, Graph-based-TSR, and Multi-Type-TSR. The replication experiment took about 18 hours (excluding the time to create the GenTSR dataset) even though all necessary packages used for each method had already been installed when conducting reproducibility experiment. This was due to the relatively large size of replication data and multiple replication attempts to cross-check results.

We answer the following research questions (RQs) using meta-level survey results and reproducibility and replicability experiment results. The reproducibility results are tabulated in Table 3. The replicability results are illustrated in Figure 3 and Figure 4.

RQ1: What is the data and code accessibility of TSR papers we sampled? Out of 16 papers we surveyed, 8 papers made their source code and data publicly available, 3 papers made only the codes available, and 5 papers did not provide either codes or data, making it difficult to validate the results of these methods without private communication with the original authors (Table 1).

RQ2: Are the accessible methods executable without contacting the original authors? Out of 11 papers with accessible data or codes, the codes of 5 papers were executable without contacting the original authors. The source codes of 6 papers were not executable [28, 15, 31, 29, 13, 17]. The code of one paper (TGRNet; [40]) was executable after we contacted the original authors. The reason was that the absolute paths to the evaluation data files in the original code were hard-coded. Therefore, the program could not find data files after they are transferred to a different environment. To evaluate the models, we wrote a script to replace the paths and the source codes could be executed. The source codes of the 6 papers were not executable due to multiple reasons such as dependency issues, errors in code, pretrained models not being released, or the absence of implementation in the authors' GitHub directory.

RQ3: What is the status of reproducibility based on our criteria? The status of reproducibility varies significantly depending on many factors. As shown above, most papers were labeled non-reproducible because they do not provide datasets, codes, or executable codes. However, most papers with executable codes were labeled reproducible under our criteria. Specifically, 4 out of the 6 executable TSR methods were labeled reproducible, 1 paper was labeled partially-reproducible, and 1 paper was labeled not-reproducible. The case studies are below.

- Lee et al. [16] used only 19 document images with border lines from the IC-DAR 2019 TB2 dataset to evaluate the Graph-based-TSR method. Therefore, we evaluated this method on the same 19 images. Table 3 indicates that the reproduction results are in general consistent with the reported results, with discrepancies $0.087 \le \Delta_0 \le 0.130$ depending on the IoU.
- The CascadeTabNet method was originally evaluated on 100 modern tables in ICDAR 2019. Surprisingly, our experiment on CascadeTabNet obtained higher F1-scores than the reported results by up to 0.682 at IoU = 0.9.
- The Multi-Type-TD-TSR method was evaluated on 162 tables from ICDAR-2019 TB2. The experiment results are consistent with the reported results with a discrepancy $\Delta_0 \leq 0.013$.
- TGRNet and ReS2TIM are both consistent with the reported results with a discrepancy $\Delta_0 \leq 0.003$. The authors of these two methods used only IoU = 0.5 to allow more cell boxes to be predicted.
- The SPLERGE method was originally evaluated on 34 randomly selected tables using ICDAR 2013 dataset but this dataset was not made publicly available. Thus, the SPLERGE method was marked "Non-reproducible".

RQ4: What reasons caused results to be not reproducible? We identified several major reasons that caused the results to be not-reproducible.

 Data and code availability: This is the top reason that caused most papers to be non-reproducible. However, most papers with executable codes are identified as reproducible.

Table 3: The *reproducibility test* results of executable TSR models at different IoU thresholds. Data: the *original dataset*. SPLERGE does not provide evaluation data.

TSR Model	Data	loU	F1(O)	$F1(R_0)$	Δ_0
CascadeTabNet	ICDAR 2019	0.6	0.438	0.770	0.332
CascadeTabNet	ICDAR 2019	0.7	0.354	0.760	0.406
CascadeTabNet	ICDAR 2019	0.8	0.190	0.745	0.555
${\bf Cascade Tab Net}$	ICDAR 2019	0.9	0.036	0.718	0.682
Multi-Type-TD-TSR	ICDAR 2019	0.6	0.589	0.593	0.004
Multi-Type-TD-TSR	ICDAR 2019	0.7	0.404	0.397	-0.007
Multi-Type-TD-TSR	ICDAR 2019	0.8	0.137	0.124	-0.013
Multi-Type-TD-TSR	ICDAR 2019	0.9	0.015	0.012	-0.003
Graph-based-TSR	ICDAR 2019	0.6	0.966	0.879	-0.087
Graph-based-TSR	ICDAR 2019	0.7	0.966	0.868	-0.098
Graph-based-TSR	ICDAR 2019	0.8	0.966	0.856	-0.110
Graph-based-TSR	ICDAR 2019	0.9	0.828	0.815	-0.130
TGRNet	ICDAR 2013	0.5	0.667	0.670	0.003
ReS2TIM	ICDAR 2013	0.5	0.174	0.174	0.000
SPLERGE	ICDAR 2013	0.5	0.953	-	-

Several non-reproducible papers have authors affiliated with the industry, which may impose intellectual property restrictions, e.g., [41, 33, 36, 28, 15, 12].

- **Portability:** Agile software engineering may develop software packages that are not portable when transferred to other platforms, e.g., [31].
- Documentation: This occurs when researchers do not provide detailed instructions or explanations to execute their codes, e.g., [13].
- Dependency and compatibility issues: Software that relies on outdated dependencies can become prohibitive obstacles to reproducing reported results. Certain software did not provide the dependency version, making it extremely difficult or even impossible to find and install the right dependency, e.g., [29].
- Data and code durability: This occurs when the data and codes used in the original paper are updated after published results. Thus, a better result than what was reported may be obtained after executing the updated codes and data, thereby making it difficult to validate original reported results.

RQ5: What is the status of replicability with respect to a similar dataset? To answer this question, we evaluated each executable TSR method on a similar dataset. Here, we compare against the reproducibility experiment

Table 4: The *replicability test* results of executable TSR models at different IoU thresholds. Data: the *similar dataset*. TGRNet and ReS2TIM do not allow inference on a custom dataset.

TSR Model	Data	loU	$ F1(R_0) $	$ F1(R_1) $	Δ_1
CascadeTabNet	ICDAR 2013	0.6	0.770	0.690	-0.080
CascadeTabNet	ICDAR 2013	0.7	0.760	0.678	-0.082
CascadeTabNet	ICDAR 2013	0.8	0.745	0.661	-0.084
${\bf Cascade Tab Net}$	ICDAR 2013	0.9	0.718	0.621	-0.097
Multi-Type-TD-TSR	ICDAR 2013	0.6	0.593	0.007	-0.586
${\bf Multi-Type\text{-}TD\text{-}TSR}$	ICDAR 2013	0.7	0.397	0.005	-0.392
${\bf Multi-Type\text{-}TD\text{-}TSR}$	ICDAR 2013	0.8	0.124	0.004	-0.120
${\bf Multi-Type\text{-}TD\text{-}TSR}$	ICDAR 2013	0.9	0.012	0.003	-0.009
Graph-based-TSR	ICDAR 2013	0.6	0.879	0.542	-0.337
Graph-based-TSR	ICDAR 2013	0.7	0.868	0.504	-0.364
Graph-based-TSR	ICDAR 2013	0.8	0.856	0.444	-0.412
Graph-based-TSR	ICDAR 2013	0.9	0.815	0.373	-0.442
TGRNet	ICDAR 2019	0.5	0.670	-	-
ReS2TIM	ICDAR 2019	0.5	0.174	-	_
SPLERGE	ICDAR 2019	0.5	-	0.121	-

results instead of the original results to ensure the results to be compared are obtained in exactly the same setting.

Table 4 indicates the F1-scores of most methods were reduced by various levels depending on the IoU thresholds. In particular, the F1 of Graph-based-TSR decreases by 0.337. The F1 of Multi-Type-TD-TSR decreases by 0.009 to 0.586. The performance of CascadeTabNet decreases marginally, exhibiting better replicability. We could not replicate the results of ReS2TIM and TGRNet because they do not allow inference on an alternative dataset. Also, we did not obtain the discrepancy Δ_1 for the SPLERGE method since it was not reproducible. Thus, out of the 6 methods that were either executable or reproducible, only 2 papers (CascadeTabNet and MUlti-Type-TD-TSR) were replicable under certain IoUs (CascadeTabNet on IoU from 0.6 to 0.9; Multi-Type-TD-TSR on IoU=0.9).

RQ6: What is the status of replicability with respect to the new dataset? We test the replicability of each executable TSR model using GenTSR containing tables in six scientific domains. Similar to RQ5., we compare against the reproducibility experiment results using the 10% threshold defined above. The results shown in Figure 3 and Figure 4 indicate that none of the 4 methods that allow inference on custom data [26, 16, 6, 38] was replicable with respect to the GenTSR dataset, under a threshold of 10% absolute F1-score. Figure 4 also




Figure 3. The comparison of the original (O), reproducibility (R0), replicability on similar data (R1), and replicability on GenTSR (R2). The F1-scores of R2 are obtained by averaging the F1-scores across all domains for each IoU. SPLERGE was excluded because its results were not reproducible.

demonstrates that the performance of these methods varies significantly in scientific domains. Specifically, the CascadeTabNet achieved much higher F1-scores on five domains than biology. SPLERGE achieves comparable F1-scores in all domains. Graph-based-TSR performs remarkably well in Material Science but poorly in all other domains.

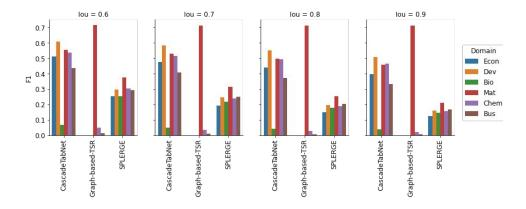


Figure 4. The *replicability test* results of executable TSR model with respect to individual domains in GenTSR. Econ: Economics, Dev: Developmental Studies, Bio: Biology, Mat: Material Science, Chem: Chemistry, Bus: Business. Multi-Type-TD-TSR (not shown) obtains recall scores of zero across all the domains.

6 Discussion

Reproducibility In reproducibility experiments, we were unable to produce exactly the same results reported in most papers. The discrepancies may be due to random factors, e.g., initialization, but certain discrepancies are too large to be explained by random factors. Investigating the reasons is beyond the scope of this paper, but the results suggest we define reproducibility using quantifiable criteria associated with thresholds. The exact criteria will differ depending on the results and the reproducer's needs. In addition, we obtained an interesting result in which the reproduced results were significantly better than the reported result (Table 3). Assuming both original and reproduced results are correct, the improvement could be attributed to the new versions of the codes and/or data. If that is the case, this poses another question of how long can reproducibility be preserved.

Replicability is more challenging and data dependent. One requirement of replicability is that the original code is not only executable but also configurable, allowing users to test on different datasets. In our experiments, two methods did not allow inference on different datasets. In addition, the replicability performance could change the ranks of methods. For example, the Graph-based-TSR was the best in terms of the original and reproduced F1-scores, but it underperformed CascadeTabNet in two replicability tests (Table 4 and Figure 3). This is likely to be caused by the nature of the model and the training process. The exact reason requires detailed ablation analysis and model surgery. In addition, only CascadeTabNet obtained reasonably consistent results using a similar dataset (Table 4). Using the new dataset, CascadeTabNet achieved a lower $F1(R_2)$ compared with F1(O) and $F1(R_1)$. Figure 4 indicates that the performance exhibits a strong domain dependency. The decreased performance as seen in the new dataset indicates that TSR on scientific tables is still an unsolved problem and state-of-the-art methods still have a large space to improve.

Potentially non-replicability causes: evaluation bias The replicability test results also indicate that the evaluation data of several TSR models may not be diverse enough. For example, the Graph-based-TSR was evaluated on only tables with borders. In contrast, models that exhibit better robustness tend to be evaluated originally on more challenging datasets. For example, CascadeTabNet, which obtained the best replicability results was evaluated on ICDAR 2019 Task B2 which was more challenging and diverse compared to ICDAR 2013 and other small benchmarks.

Reproducibility and venue ranking We inspected the relationship between reproducibility and venue ranking, which is characterized by the h5-index obtained in December, 2022. Created by Google Scholar, the calculation of h5-index is similar to h-index. H5-index is defined as the largest number h such that h articles published in the past 5 years have at least h citations each. Figure 5 shows the papers we studied and color-coded by reproducibility. It indicates that reproducibility is not necessarily associated with venue ranking.

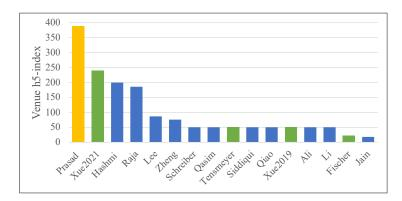


Figure 5. The relationship between reproducibility and venue ranking, characterized by h5-index from Google Scholar. The h5-indices of ESANN (Jain) and KI (Fischer) are not available, so we used h-indices as surrogates, obtained from research.com and resurchify.com, respectively.

Limitations One limitation of our study is the relatively small sample size. Therefore the conclusions we draw may not directly be applicable to other AI tasks and domains. However, the way we selected the papers allowed us to focus on more papers on one topic and perform a side-to-side comparison between different methods. Our threshold of 10% absolute F1-score is also a very lenient threshold. Under a more strict threshold, fewer papers would be identified as reproducible.

Conclusion

This work presents a study of reproducibility and replicability considering 16 recently-published papers on table structure recognition. We attempted to directly reproduce the results reported in the original papers. We then tested executable methods on an alternate benchmark dataset similar to the one used in the original paper as well as a new dataset of modern scientific tables extracted from six domains.

Under our criteria, most (12 out of 16) papers we examined were not fully reproducible. Only 2 papers [26, 6] were identified as conditionally replicable on a similar dataset, and none of the papers was identified as replicable with respect to the new dataset. Using a relatively small but focused dataset, our study reveals several challenges of reproducing and replicating methods proposed for the TSR task. Our study suggests that reproducibility should be defined under certain criteria with quantifiable thresholds and replicability is data-dependent. We also found that papers published in high-tier venues (characterized by h5index) are not necessarily reproducible. The new dataset GenTSR can be used as ground truth for building more robust TSR models. Future work will investigate replicability at the model level. We suggest that this work provides evidence that infrastructure is needed for researchers to report RR&G of experiments.

References

- Baker, M.: 1,500 scientists lift the lid on reproducibility. Nature 533(7604), 452–454 (2016). https://doi.org/10.1038/533452a
- Camerer, C.F., Dreber, A., Holzmeister, F., Ho, T.H., Huber, J., Johannesson, M., Kirchler, M., Nave, G., Nosek, B.A., Pfeiffer, T., Altmejd, A., Buttrick, N., Chan, T., Chen, Y., Forsell, E., Gampa, A., Heikensten, E., Hummer, L., Imai, T., Isaksson, S., Manfredi, D., Rose, J., Wagenmakers, E.J., Wu, H.: Evaluating the replicability of social science experiments in nature and science between 2010 and 2015. Nature Human Behaviour 2(9), 637–644 (2018). https://doi.org/10.1038/s41562-018-0399-z
- Collberg, C., Proebsting, T.A.: Repeatability in computer systems research. Commun. ACM 59(3), 62–69 (feb 2016). https://doi.org/10.1145/2812803
- Dutta, A., Zisserman, A.: The via annotation software for images, audio and video. In: Proceedings of the 27th ACM international conference on multimedia. pp. 2276–2279 (2019)
- Fanelli, D.: Opinion: Is science really facing a reproducibility crisis, and do we need it to? Proceedings of the National Academy of Sciences 115(11), 2628–2631 (2018). https://doi.org/10.1073/pnas.1708272114
- 6. Fischer, P., Smajic, A., Abrami, G., Mehler, A.: Multi-type-td-tsr-extracting tables from document images using a multi-stage pipeline for table detection and table structure recognition: From ocr to structured table representations. In: German Conference on Artificial Intelligence (Künstliche Intelligenz). pp. 95–108. Springer (2021)
- Gao, L., Huang, Y., Déjean, H., Meunier, J.L., Yan, Q., Fang, Y., Kleber, F., Lang, E.: Icdar 2019 competition on table detection and recognition (ctdar). In: 2019 International Conference on Document Analysis and Recognition (ICDAR). pp. 1510–1515 (2019). https://doi.org/10.1109/ICDAR.2019.00243
- 8. Gatos, B., Danatsas, D., Pratikakis, I., Perantonis, S.J.: Automatic table detection in document images. In: International Conference on Pattern Recognition and Image Analysis. pp. 609–618. Springer (2005)
- 9. Göbel, M., Hassan, T., Oro, E., Orsi, G.: Icdar 2013 table competition. In: 2013 12th International Conference on Document Analysis and Recognition. pp. 1449–1453 (2013). https://doi.org/10.1109/ICDAR.2013.292
- 10. Goodman, S.N., Fanelli, D., Ioannidis, J.P.: What does research reproducibility mean? Science translational medicine 8(341), 341ps12–341ps12 (2016)
- 11. Gundersen, O.E., Kjensmo, S.: State of the art: Reproducibility in artificial intelligence. In: Proceedings of the AAAI Conference on Artificial Intelligence. vol. 32 (2018)
- 12. Hashmi, K.A., Stricker, D., Liwicki, M., Afzal, M.N., Afzal, M.Z.: Guided table structure recognition through anchor optimization. IEEE Access **9**, 113521–113534 (2021)
- 13. Jain, A., Paliwal, S., Sharma, M., Vig, L.: TSR-DSAW: table structure recognition via deep spatial association of words. In: 29th European Symposium on Artificial Neural Networks, Computational Intelligence and Machine Learning, ESANN 2021, Online event (Bruges, Belgium), October 6-8, 2021 (2021). https://doi.org/10.14428/esann/2021.ES2021-109

- 14. Kamphuis, C., Vries, A.P.d., Boytsov, L., Lin, J.: Which bm25 do you mean? a large-scale reproducibility study of scoring variants. In: European Conference on Information Retrieval. pp. 28–34. Springer (2020)
- 15. Khan, S.A., Khalid, S.M.D., Shahzad, M.A., Shafait, F.: Table structure extraction with bi-directional gated recurrent unit networks. In: 2019 International Conference on Document Analysis and Recognition (ICDAR). pp. 1366–1371. IEEE (2019)
- Lee, E., Park, J., Koo, H.I., Cho, N.I.: Deep-learning and graph-based approach to table structure recognition. Multimedia Tools and Applications 81(4), 5827–5848 (2022)
- 17. Li, Y., Huang, Y., Zhu, Z., Pan, L., Huang, Y., Du, L., Tang, Z., Gao, L.: Rethinking table structure recognition using sequence labeling methods. In: International Conference on Document Analysis and Recognition. pp. 541–553. Springer (2021)
- 18. Liu, C., Gao, C., Xia, X., Lo, D., Grundy, J.C., Yang, X.: On the reproducibility and replicability of deep learning in software engineering. ACM Trans. Softw. Eng. Methodol. **31**(1), 15:1–15:46 (2022). https://doi.org/10.1145/3477535
- 19. McHugh, M.L.: Interrater reliability: the kappa statistic. Biochem Med (Zagreb) ${\bf 22}(3),\,276-82$ (2012)
- Musgrave, K., Belongie, S., Lim, S.N.: A metric learning reality check. In: Vedaldi,
 A., Bischof, H., Brox, T., Frahm, J.M. (eds.) Computer Vision ECCV 2020. pp.
 681–699. Springer International Publishing, Cham (2020)
- 21. Nosek, B.A., Hardwicke, T.E., Moshontz, H., Allard, A., Corker, K.S., Almenberg, A.D., Fidler, F., Hilgard, J., Kline, M., Nuijten, M.B., et al.: Replicability, robustness, and reproducibility in psychological science (2021)
- 22. Olorisade, B.K., Brereton, P., Andras, P.: Reproducibility of studies on text mining for citation screening in systematic reviews: Evaluation and checklist. Journal of Biomedical Informatics **73**, 1–13 (2017). https://doi.org/10.1016/j.jbi.2017.07.010
- 23. Pimentel, J.F., Murta, L., Braganholo, V., Freire, J.: A large-scale study about quality and reproducibility of jupyter notebooks. In: 2019 IEEE/ACM 16th International Conference on Mining Software Repositories (MSR). pp. 507–517. IEEE (2019)
- 24. Pimentel, J.F., Murta, L., Braganholo, V., Freire, J.: A large-scale study about quality and reproducibility of jupyter notebooks. In: 2019 IEEE/ACM 16th International Conference on Mining Software Repositories (MSR). pp. 507–517 (2019). https://doi.org/10.1109/MSR.2019.00077
- 25. Pineau, J., Vincent-Lamarre, P., Sinha, K., Larivière, V., Beygelzimer, A., d'Alché Buc, F., Fox, E., Larochelle, H.: Improving reproducibility in machine learning research. Journal of Machine Learning Research **22** (2021)
- 26. Prasad, D., Gadpal, A., Kapadni, K., Visave, M., Sultanpure, K.: Cascadetabnet: An approach for end to end table detection and structure recognition from image-based documents. In: Proceedings of the IEEE/CVF conference on computer vision and pattern recognition workshops. pp. 572–573 (2020)
- 27. Prenkaj, B., Velardi, P., Distante, D., Faralli, S.: A reproducibility study of deep and surface machine learning methods for human-related trajectory prediction. In: Proceedings of the 29th ACM International Conference on Information amp; Knowledge Management. p. 2169–2172. CIKM '20, Association for Computing Machinery, New York, NY, USA (2020). https://doi.org/10.1145/3340531.3412088
- 28. Qasim, S.R., Mahmood, H., Shafait, F.: Rethinking table recognition using graph neural networks. In: 2019 International Conference on Document Analysis and Recognition (ICDAR). pp. 142–147. IEEE (2019)

- Qiao, L., Li, Z., Cheng, Z., Zhang, P., Pu, S., Niu, Y., Ren, W., Tan, W., Wu, F.: Lgpma: Complicated table structure recognition with local and global pyramid mask alignment. In: International Conference on Document Analysis and Recognition. pp. 99–114. Springer (2021)
- 30. Raff, E.: A step toward quantifying independently reproducible machine learning research. Advances in Neural Information Processing Systems **32** (2019)
- 31. Raja, S., Mondal, A., Jawahar, C.: Table structure recognition using top-down and bottom-up cues. In: European Conference on Computer Vision. pp. 70–86. Springer (2020)
- Salsabil, L., Wu, J., Ingram, W.A., Fox, E.A., Rajtmajer, S.J., Giles, C.L.: A Study of Computational Reproducibility using URLs Linking to Open Access Datasets and Software. Association for Computing Machinery, New York, NY, USA (2022), 10.1145/3487553.3524658
- 33. Schreiber, S., Agne, S., Wolf, I., Dengel, A., Ahmed, S.: Deepdesrt: Deep learning for detection and structure recognition of tables in document images. In: 2017 14th IAPR International Conference on Document Analysis and Recognition (ICDAR). vol. 01, pp. 1162–1167 (2017). https://doi.org/10.1109/ICDAR.2017.192
- National Academies of Sciences, E., Medicine, et al.: Reproducibility and replicability in science. National Academies Press (2019)
- 35. Seibold, H., Czerny, S., Decke, S., Dieterle, R., Eder, T., Fohr, S., Hahn, N., Hartmann, R., Heindl, C., Kopper, P., Lepke, D., Loidl, V., Mandl, M., Musiol, S., Peter, J., Piehler, A., Rojas, E., Schmid, S., Schmidt, H., Schmoll, M., Schneider, L., To, X.Y., Tran, V., Völker, A., Wagner, M., Wagner, J., Waize, M., Wecker, H., Yang, R., Zellner, S., Nalenz, M.: A computational reproducibility study of plos one articles featuring longitudinal data analyses. PLOS ONE 16(6), 1–15 (06 2021). https://doi.org/10.1371/journal.pone.0251194
- 36. Siddiqui, S.A., Fateh, I.A., Rizvi, S.T.R., Dengel, A., Ahmed, S.: Deeptabstr: deep learning based table structure recognition. In: 2019 International Conference on Document Analysis and Recognition (ICDAR). pp. 1403–1409. IEEE (2019)
- Stevens, L.M., Mortazavi, B.J., Deo, R.C., Curtis, L., Kao, D.P.: Recommendations for reporting machine learning analyses in clinical research. Circulation: Cardiovascular Quality and Outcomes 13(10), e006556 (2020). https://doi.org/10.1161/CIRCOUTCOMES.120.006556
- 38. Tensmeyer, C., Morariu, V.I., Price, B., Cohen, S., Martinez, T.: Deep splitting and merging for table structure decomposition. In: 2019 International Conference on Document Analysis and Recognition (ICDAR). pp. 114–121 (2019). https://doi.org/10.1109/ICDAR.2019.00027
- 39. Xue, W., Li, Q., Tao, D.: Res2tim: Reconstruct syntactic structures from table images. In: 2019 International Conference on Document Analysis and Recognition (ICDAR). pp. 749–755 (2019). https://doi.org/10.1109/ICDAR.2019.00125
- 40. Xue, W., Yu, B., Wang, W., Tao, D., Li, Q.: Tgrnet: A table graph reconstruction network for table structure recognition. In: Proceedings of the IEEE/CVF International Conference on Computer Vision. pp. 1295–1304 (2021)
- 41. Zheng, X., Burdick, D., Popa, L., Zhong, X., Wang, N.X.R.: Global table extractor (gte): A framework for joint table identification and cell structure recognition using visual context. In: Proceedings of the IEEE/CVF winter conference on applications of computer vision. pp. 697–706 (2021)